HX17Az HX19A

COMPACT EXCAVATOR



Gross Power
16.2 hp (12.1 kW) at 2400rpm

Bucket Capacity 0.04 m³ Operating Weight 1850 – 2020 kg



BREAKING STANDARDS IN PRODUCTIVITY & PERFORMANCE

Introducing two new HX A-Series compact tracked excavators, the HX17A Z with zero tailswing and the HX19A with conventional, minimal tail overhang. Both benefit from a brand-new Stage V engine with 16.2 hp (12.1 kW) gross power. The two machines are also available with quick coupler fitting for easy attachment changes to increase your productivity.

Greater efficiency

The new engine meets EU Stage V emission regulations without the need of special exhaust-aftertreatment, resulting in reduced maintenance costs for after-treatment devices.






Both machines are equipped with 2 way auxiliary piping as standard. Single or double acting mode can be selected by the operator.

Long arm option

Several dipper arm length options are available to perfectly adapt your machine to match the job in hand.

Quick Coupler piping

The HX-A mini excavators are available with an optional factory-fitted hydraulic line to operate any hydraulic quick coupler. This allows quick changes of attachments, without having to leave the cabin.



Compact power

The HX19A comes with minimal overhang and offers more digging and lifting power. It is available with a cabin or an optional canopy version.

Heavy counterweight option

The HX-A mini excavators can be fitted with an additional counterweight for increased stability when handling heavy loads.

Mono boom swing

The boom swings independently in a wide angle to extend the working range for the operator.

Tailored to your needs >

The extendable tracks & adjustable dozer offer more stability when working while facilitating transport.







HD HYUNDAI HX17A Z / HX19A 3

BREAKING STANDARDS IN COMFORT & EASE OF USE

Our new cabin has been designed with operator comfort and convenience in mind. Optimised ergonomics and advanced features allow you to work with greater ease and efficiency. With its spacious interior and high-visibility design, our new cabin offers an unparalleled level of comfort and safety, ensuring that you can work for extended periods without fatigue or discomfort.



New 5-inch digital display

The HX-A mini excavators have a new 5-inch LCD full-color display monitor, allowing you to easily control excavator settings and quickly access critical functions and daily operations. The LCD monitor is also IP68 waterproof, especially important if working in a canopy model.

Excellent visibility

Experience a whole new level of visibility with our latest cabin design. Enhanced visibility provides you with a wider and more expansive field of view, giving you a clear and unobstructed view of your surroundings.

Adjustable auxiliary pressure monitor

You can adjust the hydraulic attachment flow using the digital display on both models as standard, for improved speed and ease-of-use.

Auto-shift travel speed

When handling heavy loads or mounting a slope, the travel motor speed shifts down into first gear. This increases the tractive effort. The travel motor will automatically switch back into fast gear once the load is reduced. This results in high productivity at all times.





Two-handed operation for skilful and efficient levelling with drive mode changeover on the drive lever handle.

Proportional joysticks OPTION B

The proportional joysticks greatly improve the operability of your machine and your attachments.



Relax with convenient modern functions like the MP3 radio with added USB ports and enjoy hands free calls.

HD HYUNDAI HX17A Z / HX19A 5

BREAKING STANDARDS IN SAFETY

HD Hyundai excavators have some of the highest safety standards in the industry, offering state-of-the-art features, some of which are unique in the industry. Our philosophy is to care for the machine, operator and the environment.

Auto Safety Lock

The auto safety lock prevents unintentional ignition and machine movement. When the safety lever is locked, the engine cannot be started and the system will not engage, even if the joystick is pressed.

Hydraulic accumulator

A reservoir reserves a little pressure when the machine's off, enabling you to lower the boom and arm and leave your equipment in a safe place after use.





▼ Cabin structure

The HX A-Series cabin structure uses integrally welded low-stress, high strength steel to meet ROPS, TOPS and FOG certification.

- ROPS: Roll-Over Protective Structures ISO12117-2
- TOPS: Tip-Over Protective Structures EN12531
- FOG: Falling Object Guard, ISO10262 Level2

▲ Anti-theft system

The system includes a passwordprotected ignition key, to prevent the engine from starting without the correct key. Additionally, there is an optional GPS tracker (Hi-Mate) that allows you to quickly locate the machine in case of theft. Work light & beacon lamp OPTION

Travel Alarm



Safety valves

The safety valve on the dozer blade cylinder ensures safe digging or lifting with the blade down, even in case of a sudden pressure drop.



We have added new cylinder guards as standard to the boom, arm, and bucket to provide increased protection. They effectively shield the hydraulic cylinders from damage caused by debris and other external factors, reducing the risk of downtime and costly repairs.



HX17A Z / HX19A **7**

BREAKING STANDARDS IN SERVICEABILITY & TELEMATICS

The true value of HX A-Series machines lies in their durability with robust structures and attachments, as well as easy access for maintenance and long service intervals. Cutting-edge telematics allows owners and operators to access vital machine information onboard and remotely.

Desiged for easy maintenance

Our machines feature wide opening access panels. These panels provide ample space for you to reach and service key components with ease.

Optimized hydraulic hose layout

Our new boom design ensures hydraulic hoses are routed inside the boom for better protection to avoid damage when working, enhancing safety and durability.



♠ Dozer cylinder maintenance

Chassis connections allow for the easy replacement of hoses, ensuring easier servicing and maintenance.

HIMXTE

It's convenient, easy and valuable. Hi MATE, Hyundai's remote management system, utilises GPS satellite technology to provide customers with the highest level of service and product support available.

Increase productivity

By providing information such as service hours, and idle time, Hi MATE saves you money and improves productivity. Service alerts enable better maintenance planning.

Monitor your machines

Hi MATE's real-time location information allows convenient

Mobile fleet app

Our new mobile app provides all the information you need to run your equipment more efficiently and economically. It has been optimised for fleet management, providing health insights based on telematic technology to keep your machines working at maximum performance.



Keeping you covered

Hyundai Genuine Parts and accessories are designed to keep your machine running at optimum performance, with 24-hour delivery across our dealer network. Hyundai Standard and Extended Warranty Programmes provide peace of mind and give you full control over your operating costs.





HD HYUNDAI HX17A Z / HX19A 9

HX17A Z / HX19A SPECIFICATIONS

SPECIFICATIONS

Bore x Stroke

Displacement

kg	1850	1885 / 2020
	HX17A Z	HX19A
	Kubota	Kubota
	D902	D902
	Vertical, water cooled 4-cycle IDI diesel engine	Vertical, water cooled 4-cycle IDI diesel engine
	EU-Stage V (Tier 4 final)	EU-Stage V (Tier 4 final)
hp (kW)/rpm	16.2 (12.1) / 2400	16.2 (12.1) / 2400
hp (kW)/rpm	16.0 (11.9) / 2400	16.0 (11.9) / 2400
Nm/rpm	54.6 / 1900	54.6 / 1900
	3	3
	hp (kW)/rpm	HX17A Z Kubota D902 Vertical, water cooled 4-cycle IDI diesel engine EU-Stage V (Tier 4 final) hp (kW)/rpm 16.2 (12.1) / 2400 hp (kW)/rpm 16.0 (11.9) / 2400 Nm/rpm 54.6 / 1900

HX17AZ

72 x 73.6

898

72 x 73.6

HYDRAULIC SYSTEM		HX17A Z	HX19A
Pump type		Variable displacement tandem axis piston	Variable displacement tandem axis piston
Max. pressure	kgf/cm²	210 (2990)	210 (2990)
Max. flow rate	l/min	2 x 17.3 + 10.4	2 x 17.3 + 10.4
Aux. flow rate (2way)	l/min	27.7	27.7
Fuel tank capacity	L	19.5 (5.2)	21.3 (5.6)
Hydraulic capacity (tank/system)	L	12.1 (3.2)	20 (5.3)

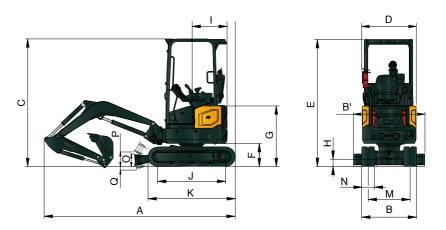
PERFORMANCE		HX17A Z	HX19A
Bucket breakout force (ISO)	kN (kgf)	16 (1664)	16 (1664)
Arm tearout force (ISO)	kN (kgf)	9 (933)	9 (933)
Travel speed (high/low)	km/h	4.1 / 2.2	3.7 / 2.1
Traction force	kg	1420	1441
Swing speed	rpm	9.16	9.21

KEY SPECIFICATIONS		HX17A Z	HX19A			
Boom length	m	1.75	1.75			
Arm length	m	1.03 / 1.23	1.03 / 1.23			
Bucket capacity, std. SAE	m³	0.04	0.04			
Boom swing angle left/right	degree	55° / 59°	55° / 59°			
Rubber track width	mm	230	230			
Ground pressure (cpy/cab)	kgf/cm²	0.31	0.31 / 0.34			
Sound level						
Exterior sound level (2000/14/EC - ISO 6395:2008) Lwa	dB(A)	93	92			
Interior sound level (ISO 6396:2008) Lpa	dB(A)	N/A	75.3			

HX17A Z / HX19A

DIMENSIONS & WORKING RANGE

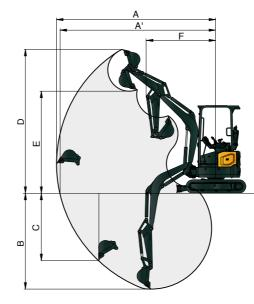
MACHINE DIMENSIONS



		HX17A Z	HX19A
		1.75m boom, 1.03m arm	1.75m boom, 1.03m arm, Cabin
Α	Overall length (with 1230mm arm)	3531 (3528)	3837 (3835)
В	Overall width (extension crawler)	994-1290	994~1290
В	Overall width (dozer blade)	1294	1294
С	Overall height (canopy)	2320	2275
D	Overall width of upperstructure	980	980
F	Ground clearance of counterweight	415	415
G	Overall height of engine hood	1095	1240
Н	Minimum ground clearance	150	150
1	Rear-end distance	645	1065

		HX17A Z	HX19A
		1.75m boom, 1.03m arm	1.75m boom, 1.03m arm, Cabin
J	Distance between tumblers	1230	1230
K	Undercarriage length	1580	1580
М	Track gauge (extension crawler)	764-1060	764-1060
N	Track width	230	230
0	Height of blade	225	225
Р	Ground clearance of blade up	183	183
Q	Depth of blade down	222	222

WORKING RANGE



				OHILTHI			
	нх1	7A Z	HX19A				
om length	17	50	17	50			
n length	1030	1230	1030	1230			
Max. Digging reach	3910	4100	3940	4130			
Max. Digging reach on ground	3820	4010	3850	4040			
Max. Digging reach depth	2240	2440	2340	2540			
Max. Digging reach depth (8' level)	1600	1880	1740	2000			
Max. Vertical wall digging depth	1750	1940	1840	2020			
Max. Digging height	3730	3870	3470	3585			
Max. Dumping height	2670	2810	2440	2550			
Min. Swing radius	1580	1645	1725	1760			
	Max. Digging reach on ground Max. Digging reach depth Max. Digging reach depth (8' level) Max. Vertical wall digging depth Max. Digging height Max. Dumping height	m length 17. m length 1030 Max. Digging reach 3910 Max. Digging reach on ground 3820 Max. Digging reach depth 2240 Max. Digging reach depth (8' level) 1600 Max. Vertical wall digging depth 1750 Max. Digging height 3730 Max. Dumping height 2670	Max. Digging reach 3910 4100 Max. Digging reach on ground 3820 4010 Max. Digging reach depth 2240 2440 Max. Digging reach depth (8' level) 1600 1880 Max. Vertical wall digging depth 1750 1940 Max. Digging height 3730 3870 Max. Dumping height 2670 2810	om length 1750 17. n length 1030 1230 1030 Max. Digging reach 3910 4100 3940 Max. Digging reach on ground 3820 4010 3850 Max. Digging reach depth 2240 2440 2340 Max. Digging reach depth (8' level) 1600 1880 1740 Max. Vertical wall digging depth 1750 1940 1840 Max. Digging height 3730 3870 3470 Max. Dumping height 2670 2810 2440			

HD HYUNDAI HX17A Z / HX19A **11**

HX17A Z

LIFTING CAPACITY

Rating over-front Rating over-side or 360 degrees

HX17AZ

1.75 m boom, 1.03 m arm equipped with 180kg counter weight

							Lift-poi	nt radius							A	t max. Read	ch	
	ooint		2.0)m			2.5	5m			3.0)m			Reach			
hei n	-	اً ا	<u> </u>	4		Ę	•	=	∞)	Į.	<u> </u>	₩		Ę	•		0	m
Dozer	Blade	Down	Up	Down	Up	Down	Up	Down	Up	Down	Up	Down	Up	Down	Up	Down	Up	
3.0m	kg	*390	*390	*390	*390									*410	*410	*410	*410	2.18
2.5m	kg					*370	*370	*370	360					*350	320	330	300	2.74
2.0m	kg	*380	*380	*380	*380	*380	370	380	350	*390	270	280	260	*330	260	270	250	3.07
1.5m	kg	*510	*510	*510	490	*440	360	370	340	*400	270	280	260	*330	230	240	220	3.27
1.0m	kg	*690	490	500	460	*520	350	360	330	*440	260	270	250	*340	220	230	210	3.36
0.5m	kg	*830	470	480	440	*590	340	340	320	*470	260	260	250	*370	220	220	210	3.36
0.0m	kg	*880	460	460	430	*630	330	340	310	*490	250	260	240	*410	230	230	220	3.26
-0.5m	kg	*850	450	460	420	*620	330	330	310	*460	250	260	240	*440	250	250	240	3.05
-1.0m	kg	*740	460	470	430	*530	330	340	310					*450	300	300	280	2.70
-1.5m	kg	*480	470	480	440									*430	*430	*430	410	2.11

1.75 m boom, 1.23 m arm equipped with 260kg counter weight

			Lift-point radius														At max. Reach					
	-point		2.0)m			2.	5m			3.0)m			3.!	5m		Capacity				Reach
height m								Ę	·		₩.		·		=0	Ę	•			m		
Doze	er Blade	Down	Up	Down	Up	Down	Up	Down	Up	Down	Up	Down	Up	Down	Up	Down	Up	Down	Up	Down	Up	
3.0m	kg																	*320	*320	*320	*320	2.50
2.5m	kg					*310	*310	*310	*310									*280	*280	*280	*280	2.98
2.0m	kg					*330	*330	*330	*330	*340	310	310	290					*270	260	*270	250	3.28
1.5m	kg	*420	*420	*420	*420	*390	*390	*390	380	*370	300	310	290					*270	240	240	230	3.47
1.0m	kg	*600	550	560	520	*470	390	400	370	*410	300	300	280	*350	230	240	220	*270	230	230	220	3.55
0.5m	kg	*770	520	530	490	*550	380	380	350	*450	290	290	270	*370	230	230	220	*290	220	230	210	3.55
0.0m	kg	*860	510	510	470	*610	360	370	340	*480	280	290	270					*330	230	230	220	3.45
-0.5m	kg	*860	500	510	470	*620	360	370	340	*470	280	280	260					*390	250	250	240	3.26
-1.0m	kg	*790	500	510	470	*570	360	370	340									*420	290	290	270	2.95
-2.0m	kg	*610	510	520	480													*420	380	390	360	2.44

- 1. Lifting capacities are based on ISO 10567.
- 2. Lifting capacity of the HX A-series does not exceed 75% of tipping load with the machine on firm, level ground or 87% of full hydraulic capacity.
- 3. The Lift-point is bucket pivot mounting pin on the arm (without bucket mass).
- 4. (*) indicates load limited by hydraulic capacity.
- $5. \ Caution: please \ be \ aware \ of \ the \ local \ regulations \ and \ instructions \ for \ lifting \ operations.$

HX19A

LIFTING CAPACITY

Rating over-front Rating over-side or 360 degrees

HX19A

1.75 m boom, 1.03 m arm equipped with 65kg counter weight, cabin

							Lift-poi	nt radius							At	t max. Rea	ch	
Lift-p hei			2.0)m			2.5	5m			3.0)m			Reach			
	m					·		₩.										m
Dozer	Blade	Down	Up	Down	Up	Down	Up	Down	Up	Down	Up	Down	Up	Down	Up	Down	Up	
2.5m	kg					*370	*370	*370	*370					*350	*350	*350	*350	2.77
2.0m	kg					*380	*380	*380	*380	*390	350	350	330	*330	*330	*330	310	3.10
1.5m	kg	*510	*510	*510	*510	*440	*440	*440	430	*410	350	350	330	*330	300	300	280	3.30
1.0m	kg	*700	620	620	580	*520	440	450	420	*440	340	340	320	*340	280	290	270	3.39
0.5m	kg	*850	590	600	560	*600	430	440	410	*480	330	340	320	*370	280	280	270	3.39
0.0m	kg	*910	580	590	550	*640	420	430	400	*490	330	330	310	*410	290	290	280	3.29
-0.5m	kg	*870	580	590	540	*630	420	430	400	*470	330	330	310	*440	320	320	300	3.08
-1.0m	kg	*760	580	590	550	*540	420	430	400					*450	380	380	360	2.73
-1.5m	kg	*500	*500	*500	*500									*430	*430	*430	*430	2.14

1.75 m boom, 1.23 m arm equipped with 65kg counter weight, cabin

									Lift-poi	nt radius									At	max. Rea	ach	
Lift-p hei	point		2.0)m		2.5m					3.0)m			3.5	5m			Cap	acity		Reach
n	-	ŀ	<u> </u>	4	⋑	ŀ	•	4	5	ŗ	•	=	∞)	Ψ					ŀ	4	• <u></u>	m
Dozer	Blade	Down	Up	Down	Up	Down	Up	Down	Up	Down	Up	Down	Up	Down	Up	Down	Up	Down	Up	Down	Up	
3.0m	kg					*350	*350	*350	*350									*320	*320	*320	*320	2.53
2.5m	kg									*290	*290	*290	*290					*280	*280	*280	*280	3.01
2.0m	kg									*340	*340	*340	330					*270	*270	*270	*270	3.31
1.5m	kg					*390	*390	*390	*390	*370	350	350	330					*270	*270	*270	260	3.50
1.0m	kg	*620	*620	*620	590	*480	440	450	420	*410	340	340	320	*370	270	270	250	*270	260	260	240	3.58
0.5m	kg	*790	590	600	560	*560	430	430	410	*450	330	330	310	*390	260	270	250	*290	250	260	240	3.58
0.0m	kg	*880	580	580	540	*620	420	420	390	*480	320	330	310					*330	260	270	250	3.48
-0.5m	kg	*890	570	580	530	*630	410	420	390	*480	320	330	300					*390	280	290	270	3.29
-1.0m	kg	*810	570	580	540	*580	410	420	390									*420	330	330	310	2.98
-1.5m	kg	*620	580	590	550													*420	*420	*420	410	2.47
-2.0m	kg																	*290	*290	*290	*290	1.45

- 1. Lifting capacities are based on ISO 10567.
- 2. Lifting capacity of the HX A-series does not exceed 75% of tipping load with the machine on firm, level ground or 87% of full hydraulic capacity.
- 3. The Lift-point is bucket pivot mounting pin on the arm (without bucket mass).
- 4. (*) indicates load limited by hydraulic capacity.
- 5. Caution: please be aware of the local regulations and instructions for lifting operations.

HD HYUNDAI

HX17A Z / HX19A

STANDARD/OPTIONAL EQUIPMENT

MODEL	HX17A Z	HX19A
Mechanical controlled engine	•	•
Double-element air filter	•	•
Water seperator with filter	•	•
HYDRAULIC SYSTEM		
Open center hydraulic system	•	•
Two-speed travel with auto-shift	•	•
Pressure accumulator	•	•
Proportional Aux. control		
1 way Aux. hydraulic line for breaker	•	•
2 way Aux. hydraulic line for grapple	•	•
Adjustable Aux. flow on cluster	•	•
CABIN & CANOPY		
Canopy	•	п
Cabin with heater		•
ROPS (Roll-Over Protective Structure)	•	•
TOPS (Tip-Over Protective Structure)	•	•
OPG (Operator Protective Guard)	•	•
FOG (Falling-Object Guard)		
Adjustable suspension seat	•	•
Seatbelt with warning alarm	•	•
Travel levers	•	
Travel levers with foot pedals		•
Power-assisted front window (Cabin)		•
Travel alarm	•	•
LED beacon lamp		
5" Digital cluster IP68 water & dust proof	•	•
Radio MP3 with USB		•
12V power socket	•	•
Side & Rear Mirrors	•	•
WORKING EQUIPMENT		
Boom swing function	•	•
Long arm option		
Quick coupler piping		0
Additional counterweight		
Safety valve on blade cylinder	•	•
Travel & Swing motor with disc brake	•	•
1LED work light on boom	•	•
2 LED work lights on cabin		
Extendable undercarriage with adjustable blade	•	•
Rubber tracks	•	•
Hi MATE telematic system		

Standard

 $[\]ensuremath{^\star}$ Materials and specifications are subject to change without advance notice.



[□] Optional

^{*} Standard and optional equipment may vary. Contact your Hyundai dealer for more information. The machine may vary according to International standards.

^{*} The photos may include attachments and optional equipment that are not available in your area.





HD Hyundai Construction Equipment Europe nv, Hyundailaan 4, 3980 Tessenderlo, Belgium. Tel: (32) 14-56-2200 Fax: (32) 14-59-3405

Specifications and design are subject to change without notice. Pictures of Hyundai Construction Equipment Europe products may show other than standard equipment.

READY TO CHANGE YOUR WORLD?

Contact your Hyundai dealer.

HY-CE-00394. 12/2023. EN. ISSUE1